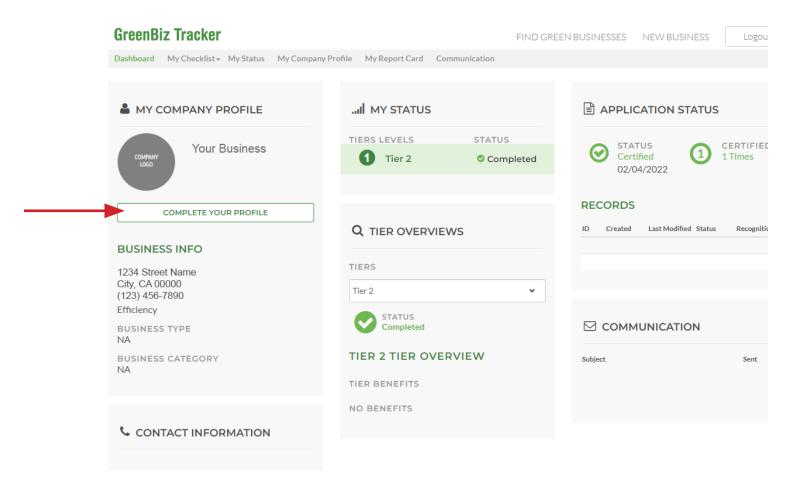


How to add your logo, an image for your business, hours of operation, and information about your business to your Green Business listing.

STEP 1: Go to www.greenbusinessca.org and login to your account.

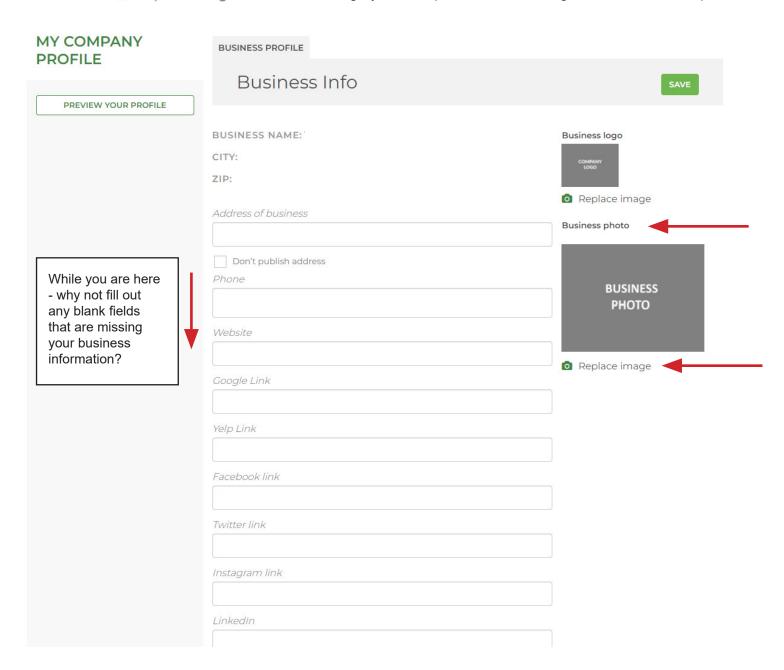
STEP 2: On your dashboard, click on the "COMPLETE YOUR PROFILE" button.



STEP 3: ADD YOUR COMPANY LOGO AND/OR BUSINESS PHOTO

If either the Business Logo or Business Photo section on the right is gray as in the example below, you need to add a logo and/or a business image.

Click on the n Replace image link below each gray box to upload a business logo and/or a business photo.



IMPORTANT CLICK SAVE AT THE TOP OF YOUR BUSINESS PROFILE PAGE BEFORE YOU LEAVE!!!!

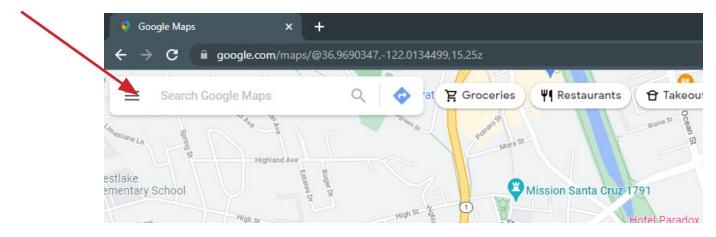


STEP 4: ADD BUSINESS HOURS TO YOUR GREEN BUSINESS LISTING

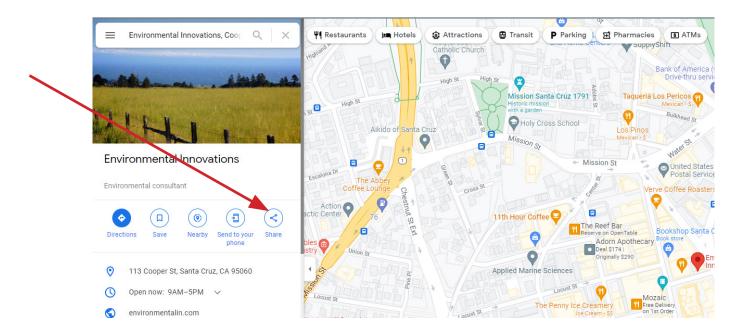
GreenBiz Tracker pulls your business hours from your Google Business profile*, but you need to add a link into the "Google Link" field on your business profile page to make this work. This may seem a bit complicated, but if you follow the step by step instructions below, it will only take you about 5 minutes!



- 1. Enter maps.google.com in your web browser.
- 2. Search for your business in the "Search Google Maps" Field



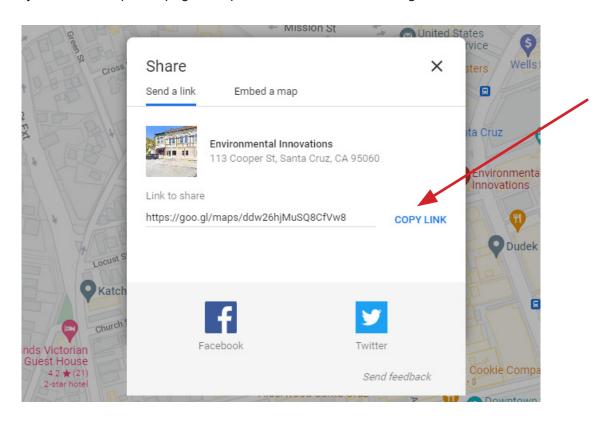
3. Once your business is located*, click on the "Share" button in the sidebar.



^{*}If your business does not show up in a Google Maps search, you will need to add your business to Google. It's free and easy!

Visit https://www.google.com/business/ to add your business profile to Google

4. After clicking on the share button, a pop-up should appear with a "Link to share" field. Click on "COPY LINK", then go back to your business profile page and paste this link into the "Google Link" field*.





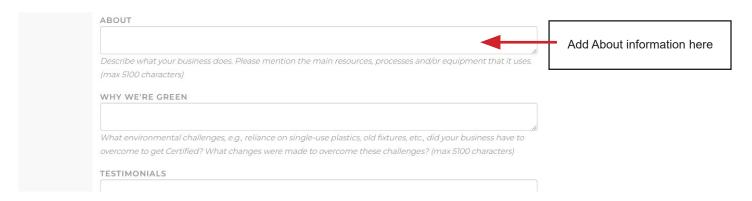
*It can take up to 24-48 hours for your business hours to be added to your Green Business profile, so check back in a couple of days to make sure it worked.

IMPORTANT CLICK SAVE AT THE TOP OF YOUR BUSINESS PROFILE PAGE BEFORE YOU LEAVE!!!!



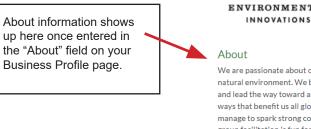
STEP 5: ADD ABOUT INFORMATION TO YOUR GREEN BUSINESS LISTING

The "About" field on your business profile page populates your business listing with information you would like customers to know about your business. As this is one of the first things people see when they click on your business listing, we strongly encourage you to fill out this field to help market your business to potential customers. If you also choose to add content to the "Why we are green" and "Testimonials" fields, this information will appear just below your About information.



IMPORTANT CLICK SAVE AT THE TOP OF YOUR BUSINESS PROFILE PAGE BEFORE YOU LEAVE!!!!







We are passionate about our relationship with each other and the natural environment. We believe that we can continually raise the bar and lead the way toward a more sustainable future for our community in ways that benefit us all globally. Even when faced with challenges, we manage to spark strong collaborations that thrive. Problem solving and group facilitation is fun for us. Technology, and the way we present information, is one of our greatest tools and we're not ashamed to admit that we like to geek out on it.

Why We're Green

We enthusiastically follow all the green business practices required to become a Certified Green Business and we foster the development of new programs and provide training to Green Business Program Coordinators. Green Business standards cover a range of environmental issues, such as waste minimization, energy efficiency, water conservation, and pollution prevention. More than 4,000 businesses have been assisted and recognized in California.

Testimonials

Working with EI is such a pleasure. Both times we worked with EI, Jo

Connect

- Contact Us (831) 706-7384
- (831) /06-/384
- ☐ https://Environmentalin.com
- 113 Cooper Street, Santa Cruz, California
- G View on Google

